PMatch: Paired Masked Image Modeling for Dense Geometric Matching ==== Supplementary Material ====

Shengjie Zhu and Xiaoming Liu Department of Computer Science and Engineering, Michigan State University, East Lansing, MI, 48824 zhusheng@msu.edu, liuxm@cse.msu.edu



Figure 1. Visualization of produced co-planar points in MegaDepth Dataset. The red point is one anchor point \mathbf{p}_m , while the green dots are the co-planar pixels among K sampled candidates $\{\mathbf{q}_n^m \mid 1 \le n \le K\}$, computed following Eqn. 1.

Production of the indicator matrix \mathcal{O}^+ . In the main paper Eqn. 14, we utilize an indicator matrix \mathcal{O}^+ to indicate the co-planar pairs between anchor and candidate points. Given the *K* anchor points { $\mathbf{p}_m \mid 1 \leq m \leq K$ } and $K \times K$ candidate points { $\mathbf{q}_n^m \mid 1 \leq n \leq K$ }, the indicator matrix \mathcal{O}^+ of size $K \times K$ is computed as:

$$\mathcal{O}_{m,n}^{+} = 1 \quad \text{if} \begin{cases} 1 - \arccos\left(\mathbf{n}_{\mathbf{p}_{m}}^{\mathsf{T}} \mathbf{n}_{\mathbf{q}_{n}^{m}}\right) < k_{1} \\ \text{dist}(\mathbf{n}_{\mathbf{p}_{m}}, \mathbf{p}_{m}, d_{\mathbf{p}_{m}}, \mathbf{q}_{n}^{m}, d_{\mathbf{q}_{n}^{m}}, \mathbf{K}_{1}) < k_{2} \\ \|\text{proj}(\mathbf{H}_{\mathbf{p}_{m}}^{\mathsf{T}}, \mathbf{q}_{n}^{m}) - \mathbf{q}_{n}^{m}\|_{2} < k_{3}. \end{cases}$$
(1)

The function dist(·) computes the point-to-plane distance in 3D space. The plane is spanned by the norm $\mathbf{n}_{\mathbf{p}m}$ and the re-projected 3D point at \mathbf{p}_m . The function $\operatorname{proj}(\cdot)$ indicates the planar projection under pixel \mathbf{p}_m homography matrix $\mathbf{H}_{\mathbf{p}m}$ (see main paper equation Eqn. 13). The k_1, k_2 and k_3 are set to 0.002, 0.02, and 1 respectively. We visualize the produced groundtruth co-planar points in Fig. 1.

Additional Visualization. We include additional visualization of the paired MIM pretexting task (Fig. 2) and reconstruction visualization (Fig. 4 and Fig. 3).

References

 Zhengqi Li and Noah Snavely. Megadepth: Learning singleview depth prediction from internet photos. In *CVPR*, 2018.
2




Figure 2. **Visual Quality of the paired MIM pretext task.** Visualized cases are from the MegaDepth and the ScanNet dataset.




Figure 3. Visual Quality of the Reconstruction on MegaDepth [1].




Figure 4. Visual Quality of the Reconstruction on ScanNet.